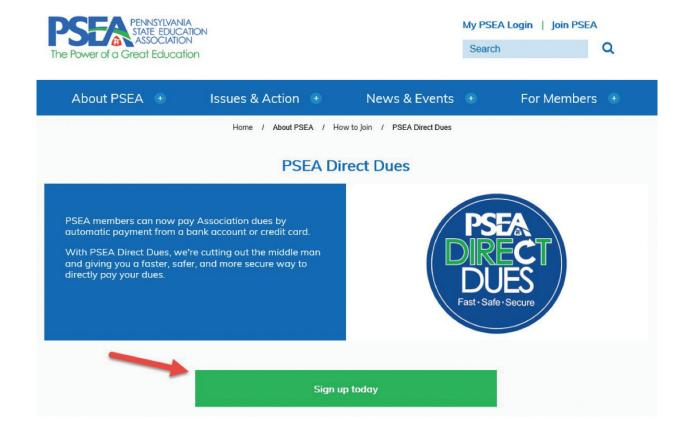
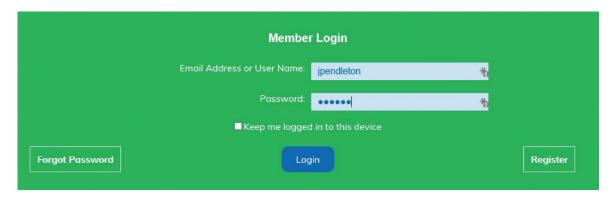


Signing up for Direct Dues Online

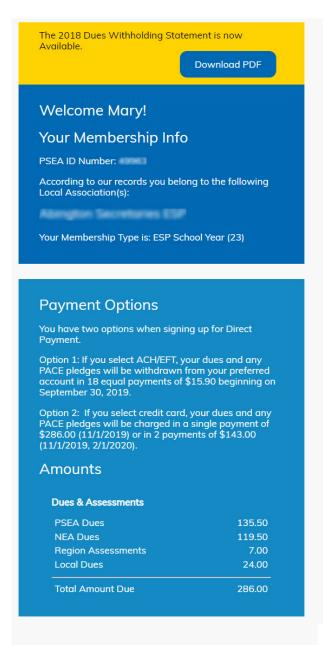
Step 1. Go to https://www.psea.org/directdues and click "Sign up today."

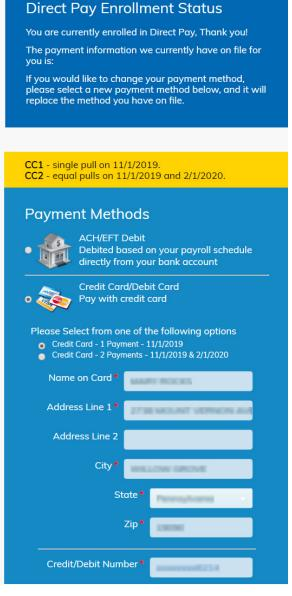


Step 2. Login.



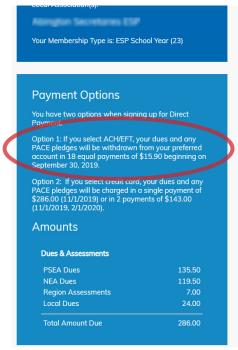
Step 3. Go to the enrollment screen.

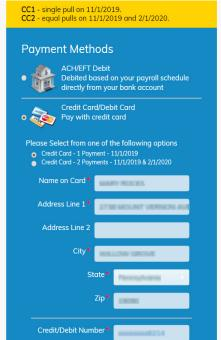




Step 4. Select a payment method: checking or savings account.

If you choose to have your dues withheld from your checking or savings account, it will be done based on the schedule that your school district currently uses to withhold your dues. Dues will be deducted in equal payments beginning in October on a schedule intended to coincide with the school district's payroll pay dates.







Step 4. Select a payment method: credit card.

If you choose to pay your dues with a credit card, you will have the choice of paying in one or two installments currently scheduled for November 1 or February 1.

